DELUXE SIGNACADE A-FRAME

PRODUCT CODE: 140NS





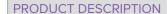












The Signicade Deluxe is a hard working, heavy duty, all purpose sign frame. This classic A frame sign can display two 24" x 36" coroplast graphics, one on the front and the other on the back. Graphics simply just slide into the frame with tabs on the left and right sides that hold your graphic in place. Each sign frame has four fill holes (two on each side of the frame) that allow you to add sand to give your Signicade extra weight for use outdoors. Simply remove plugs from fill holes and fill each holewith sand. Up to 2.5 lbs. of sand per hole for a total of 10 lbs of added weight. If you'd like to produced your own graphics these accept any rigid materials up to 3/16" thick.

DISPLAY DIMENSIONS | 26.75"W x 43.25"H x 33.5"D

GRAPHIC SIZE 24"W x 36"H

GRAPHIC MATERIAL

4mm thick Coroplast

GRAPHIC FINISHING

Cut to size

DISPLAY CONSTRUCTION

Plastic

SHIPPING WEIGHTS & DIMENSIONS

Shipping Weight | 20 lbs (frame and graphic)

Shipping Dimensions 47"L x 29"W x 3"D

GRAPHIC TURN AROUND TIME

3 business days after proof approval for up to 10

AVAILABILITY CA, PA, and PFC











DELUXE SIGNACADE A-FRAME

OUTDOOR DISPLAYS
PRODUCT CODE: 140NS











PARTS LIST



Signicade Deluxe (qty 1)












TEMPLATE







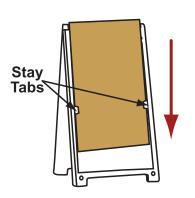




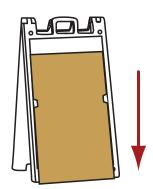


SET UP INSTRUCTIONS

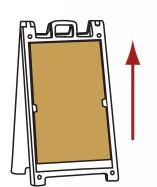
Sign Insertion Instructions:



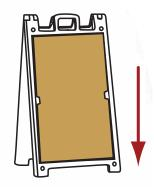
1. Slide sign down through the tabs



Slide through, pulling sign in front of bottom slot until sign hits the ground




3. Push sign up into top slot



4. Slide sign down into bottom slot

Sand Ballasting Instructions



Each sign frame has four fill holes, two on each side of the frame.

Remove plug from fill hole and fill each hole with sand. 2.5 lbs. of sand per hole for a total of 10 lbs. per sign frame is recommended.

Play sand is suggested for ease of filling.