



PRODUCT DESCRIPTION

QSEG Modular Frames are a versatile system that is perfect for use as single free standing frames, partitions, as well as trade show applications. Tool free frame assembly and connection, paired with custom dye sub printed fabric graphics with SEG finishing make for quick and easy booth setup and breakdown. Each frame includes their own padded travel bag with foam inserts to keep each part in place during storage and transport. Choose from our wide range of pre designed configurations or contact us for a custom quote.

Please check your tradeshow guidelines to make sure this configuration conforms to the show regulations. If adjustments to the configuration are required to meet the show requirements please contact us

DISPLAY DIMENSIONS	236"W x 88.5"H x 118"D
GRAPHIC SIZE	121.5"W × 91"H (QSEG-300×225)
GRAPHIC MATERIAL	
Dye Sub Stretch Fabric	
GRAPHIC FINISHING	
Silicone beading sewn onto	o edge of graphic
DISPLAY CONSTRUCTIO	N
Aluminum extrusion frame	with plastic components
SHIPPING WEIGHTS & D	IMENSIONS
Shipping Weight (each box)	34 lbs (QSEG-300x225) (4 boxes)
Shipping Dimensions (each box)	47.25" W x 10.25" H x 10.25" D (4 boxes)
GRAPHIC TURN AROUN	D TIME
2 business days after proof	approval (up to 2 sets)
AVAILABILI	TY CA, PA, PFC





DUAL FOOT CONNECTION

SINGLE FOOT



90° CORNER CONNECTION

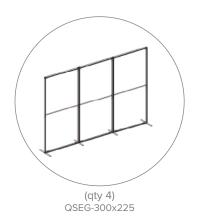


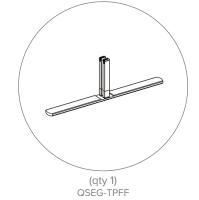
STRAIGHT CONNECTION

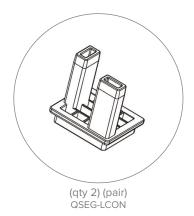





PARTS LIST









QSEG TRADESHOW F QSEG MODULAR SEG DISPLAY PRODUCT CODE: QSEG-TRADESHOW-F



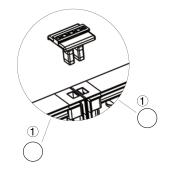
SET UP INSTRUCTIONS SINGLE FRAME ASSEMBLY

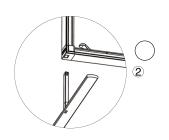
QSEG MODULAR SEG DISPLAY PRODUCT CODE: QSEG-TRADESHOW-F

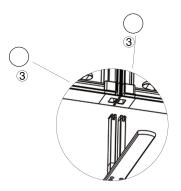
QSEG TRADESHOW F

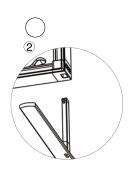


SET UP INSTRUCTIONS 3 FRAME CONNECTION (QSEG 9.8 X 7.4FT)







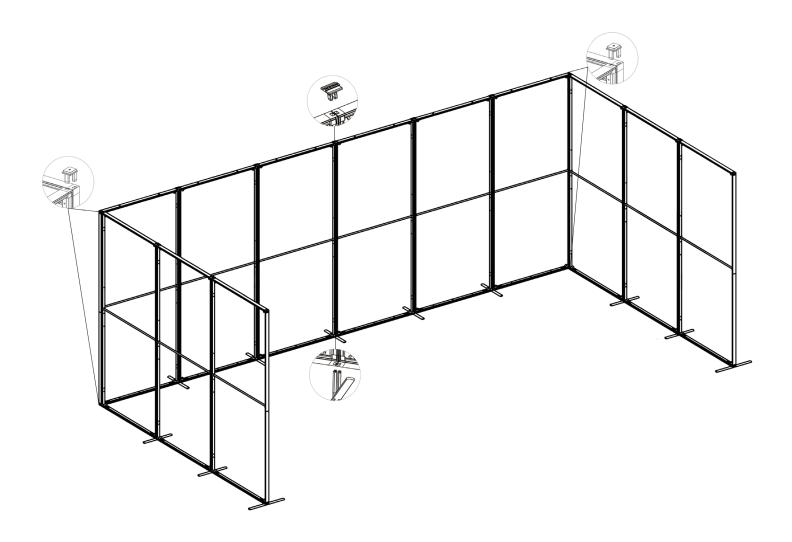


QSEG MODULAR SEG DISPLAY PRODUCT CODE: QSEG-TRADESHOW-F

QSEG TRADESHOW F



SET UP INSTRUCTIONS TRADESHOW BOOTH ASSEMBLY



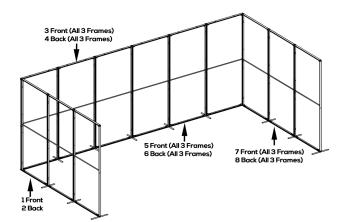
QSEG TRADESHOW F QSEG MODULAR SEG DISPLAY PRODUCT CODE: QSEG-TRADESHOW-F



TEMPLATES



TEMPLATE GUIDE



NUMBERS ON THE IMAGE ABOVE INDICATE THE TEMPLATE LOCATION # ON FRAME PLEASE ADD TEMPLATE LOCATION # TO END OF FILENAME. EX: "QSEG-TRADESHOW-F-1"

PLEASE DELETE ALL TEMPLATE ELEMENTS BEFORE UPLOADING	
QSEG TRADESHOW	
F	
QSEG -300 x 225	
GRAPHIC DIMENSIONS: 120.5"W x 91" H YELLOW SAFE AREA: 112.5"W x 83" H	
UPLOAD AT 100% SCALE	
DOCUMENT SIZE 120.5" x 91"	
USE TEMPLATE 8 TIMES TOTAL (4 FRONT/ 4 BACK) REFERENCE TEMPLATE GUIDE FOR TEMPLATE LOCATIONS	
ANY CONTINUOUS ARTWORK TO MATCH UP OR LINE UP	
WITH ANOTHER PRINT MAY NOT LINE UP PERFECTLY	
KEEP ALL IMPORTANT GRAPHICS	
SUCH AS: LOGOS, TEXT, CONTACT INFO, ETC. IN THE YELLOW SAFE ZONE	
ARTWORK IN THE BLUE AREA WILL PRINT BUT IS IN RISK	
OF BEING CLOSE TO THE EDGE OR TRIMMED OFF	
Graphic Specifications: - Create to template specs	
- 125 DPI resolution - CMYK color	
- No template lines	
- Embed/link all images - Create to outline all fonts	
· create to outline an joints	
Acceptable file formats: - Photoshop (.psd, . psb)	
- Illustrator (.ai, .eps)	
- Flattened .tiff - Press quality .pdf	
- Press quality .par	
	Ver-0901.22