EZ Tube® CONNECT BACKLIT 36"

PRODUCT CATEGORY: EZ FABRIC DISPLAYS
















C ILEE OWNECT BACKLING STRANGET



PRODUCT DESCRIPTION

Let your message shine! EZ Tube® Connect modular tube display is now backlit. Included LED ladder lights attach easily and hook into corresponding holes on the top and bottom tubes. At 90" tall, EZ Tube® Connect Backlit has multiple frame widths of 3ft, 5ft, and 10ft. Each EZ Tube® Connect Backlit frame connects tool-free, with a simple push button snap to lock and to attach to feet. Configure multiple frames as desired. Feet have two mounting points to connect frames side-by-side. Customize a single-sided fabric graphic that pulls over frame and zips closed underneath. Medium Hard Case included.

DISPLAY DIMENSIONS 36"	'W x 90"H x 18.75"D
------------------------	---------------------

GRAPHIC SIZE 37"W x 89.5"H

GRAPHIC MATERIAL

Dye Sub Backlit Fabric

GRAPHIC FINISHING

Sewn on left, right and top with zipper on the bottom

DISPLAY CONSTRUCTION

56mm Aluminum Tubing

SHIPPING WEIGHTS & DIMENSIONS

Shipping Weight 58 lbs (frames and graphics)

Shipping Dimensions 22"W x 39"H x 17"D

LARGE QUANTITY FREIGHT

Freight Shipping 8 boxes per 48"L x 40"W x 43"H skid

Freight Weight 464 lbs (frames & graphics)

GRAPHIC TURN AROUND TIME

2 business days after proof approval

AVAILABILITY | Pacific Fulfillment Center

LED LIGHT SPECIFICATION		TRANSFORMER SPECIFICATION	
POWER	9W (per strip)	VOLTAGE INPUT	100-240V
LED QTY PER STRIP	9	VOLTAGE OUTPUT	24V
LED STRIP QTY	21	AMPS	6.25A
AVERAGE BEAM ANGLE	175 °	WORKING TEMP	40°
TOTAL POWER	189W	CERTIFICATES	UL, CE
VOLTAGE INPUT	24V	SPECS ARE PER TRANSFORMER	
SPECS ARE PER LADE	DER LIGHT		



Single foot connection Foot Dimensions: 3 1'/8" x 18 3/4"



Includes qty 1 Medium Hard Case Case Inside Dimensions: 20.5"W x 32.5"H x 12"D

PARTS LIST



Top straight tube -3ft (56mm) (qty 1)



Bottom straight tube - 3ft(56mm) (qty 1)



L shape connector (56mm) (qty 2)



Vertical tube(56mm) (qty 2)



Plastic corner connector (56mm) (qty 2)



Single foot(56mm) (qty 2)



LED Light Bag (qty 1)



Light kit (qty 1)



Transformer (qty 1)



Transformer Bag (qty 1)



YC-E3 wire line (qty 1)



Medium Hard Case (qty 1)

EZ Tube® CONNECT BACKLIT 60"

PRODUCT CATEGORY: EZ FABRIC DISPLAYS
















N.E. CONNECT BACKLIT OIN AAGEIT



PRODUCT DESCRIPTION

Let your message shine! EZ Tube® Connect modular tube display is now backlit. Included LED ladder lights attach easily and hook into corresponding holes on the top and bottom tubes. At 90" tall, EZ Tube® Connect Backlit has multiple frame widths of 3ft, 5ft, and 10ft. Each EZ Tube® Connect Backlit frame connects tool-free, with a simple push button snap to lock and to attach to feet. Configure multiple frames as desired. Feet have two mounting points to connect frames side-by-side. Customize a single-sided fabric graphic that pulls over frame and zips closed underneath. Medium Hard Case included.

DISPLAY DIMENSIONS	60"W x 90"H x 18.75"D
--------------------	-----------------------

GRAPHIC SIZE 61"W x 89.5"H

GRAPHIC MATERIAL

Dye Sub Backlit Fabric

GRAPHIC FINISHING

Sewn on left, right and top with zipper on the bottom

DISPLAY CONSTRUCTION

56mm Aluminum Tubing

SHIPPING WEIGHTS & DIMENSIONS

Shipping Weight 66 lbs (frames and graphics)

Shipping Dimensions 22"W x 39"H x 17"D

LARGE QUANTITY FREIGHT

Freight Shipping 8 boxes per 48"L x 40"W x 43"H skid

Freight Weight | 528 lbs (frames & graphics)

GRAPHIC TURN AROUND TIME

2 business days after proof approval

AVAILABILITY | Pacific Fulfillment Center

LED LIGHT SPECIFICATION		TRANSFORMER SPECIFICATION	
POWER	9W (per strip)	VOLTAGE INPUT	100-240V
LED QTY PER STRIP	9	VOLTAGE OUTPUT	24V
LED STRIP QTY	21	AMPS	6.25A
AVERAGE BEAM ANGLE	175 °	WORKING TEMP	40°
TOTAL POWER	189W	CERTIFICATES	UL, CE
VOLTAGE INPUT	24V	SPECS ARE PER TRANSFORMER	
SPECS ARE PER LADE	DER LIGHT		



Single foot connection Foot Dimensions: 3 1'/8" x 18 3/4"



Includes qty 1 Medium Hard Case Case Inside Dimensions: 20.5"W x 32.5"H x 12"D

PARTS LIST



(qty 1)









(qty 2)













Transformer (qty 2)

Transformer Bag (qty 2)

YC-E3 wire line (qty 2)

Medium Hard Case (qty 1)

EZ Tube® CONNECT BACKLIT 120"















PRODUCT DESCRIPTION

Let your message shine! EZ Tube® Connect modular tube display is now backlit. Included LED ladder lights attach easily and hook into corresponding holes on the top and bottom tubes. At 90" tall, EZ Tube® Connect Backlit has multiple frame widths of 3ft, 5ft, and 10ft. Each EZ Tube® Connect Backlit frame connects tool-free, with a simple push button snap to lock and to attach to feet. Configure multiple frames as desired. Feet have two mounting points to connect frames side-by-side. Customize a single-sided fabric graphic that pulls over frame and zips closed underneath. Medium Hard Case included.

DISPLAY DIMENSIONS | 120"W x 90"H x 18.75"D

GRAPHIC SIZE | 121"W x 89.5"H

GRAPHIC MATERIAL

Dye Sub Backlit Fabric

GRAPHIC FINISHING

Sewn on left, right and top with zipper on the bottom

DISPLAY CONSTRUCTION

56mm Aluminum Tubing

SHIPPING WEIGHTS & DIMENSIONS

Shipping Weight 85 lbs (frames and graphics)

Shipping Dimensions | 22"W x 39"H x 17"D

LARGE QUANTITY FREIGHT

Freight Shipping 8 boxes per 48"L x 40"W x 43"H skid Freight Weight 680 lbs (frames & graphics)

GRAPHIC TURN AROUND TIME

2 business days after proof approval

AVAILABILITY Pacific Fulfillment Center

LED LIGHT SPECIFICATION		TRANSFORMER SPECIFICATION	
POWER	9W (per strip)	VOLTAGE INPUT 100-240V	
LED QTY PER STRIP	9	VOLTAGE OUTPUT 24V	
LED STRIP QTY	21	AMPS 6.25A	
AVERAGE BEAM ANGLE	175 °	WORKING TEMP 40°	
TOTAL POWER	189W	CERTIFICATES UL, CE	
VOLTAGE INPUT	24V	SPECS ARE PER TRANSFORMER	
SPECS ARE PER LADI	DER LIGHT		



Single foot connection Foot Dimensions: 3 1'/8" x 18 3/4"



Includes qty 1 Medium Hard Case Case Inside Dimensions: 20.5"W x 32.5"H x 12"D

Top straight tube -10ft (56mm) (qty 1)

PARTS LIST



Bottom straight tube - 10ft(56mm) (qty 1)



L shape connector (56mm) (qty 2)



Vertical tube(56mm) (qty 2)



Plastic corner connector (56mm) (qty 2)



Single foot(56mm) (qty 2)



LED Light Bag (qty 4)



Light kit (qty 4)



Transformer (qty 4)



Transformer Bag (qty 4)



YC-E3 wire line (qty 4)




Medium Hard Case (qty 1)



Vertical Support Pole (qty 1)

SETUP INSTRUCTIONS




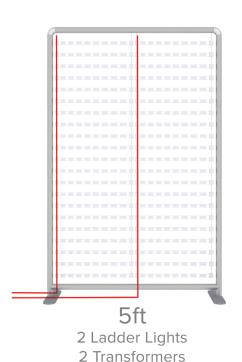
TRANSFORMER WIRING INSTRUCTIONS

Power wires for transformers are highlighted in red on the renders below.

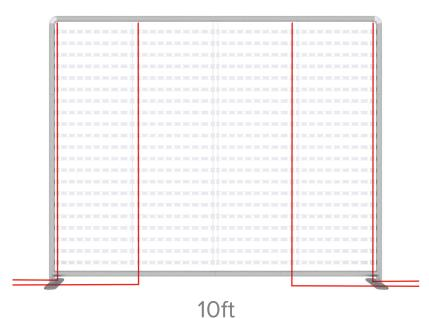
Make to sure to set up the ladder lights accordingly.

Feed wiring through the opening for legs on the graphic per renderings.





2 Outlets Required



4 Ladder Lights 4 Transformers 4 Outlets Required